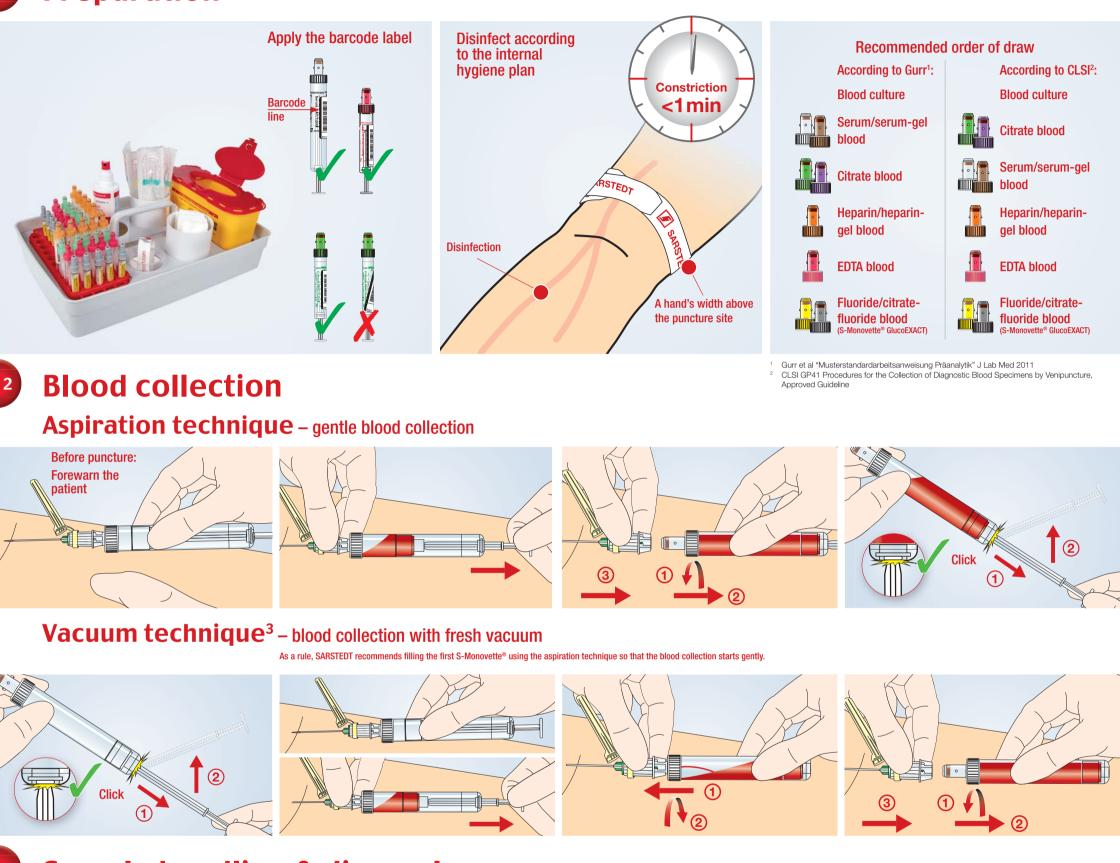
Blood collection using the S-Monovette®



Preparation



Sample handling & disposal

Fill CORRECTLY for accurate results

20_644_0200_200


Citrate, CTAD, PFA ESR Heparin EDTA, ThromboExact Fluoride Citrate fluoride (S-Monovette® GlucoEXACT) CPDA,

Turn upside down carefully several times

Store and transport correctly

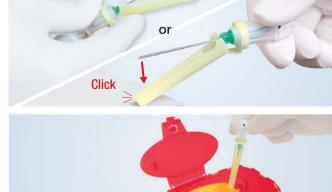


Activation via single-handed operation



Technical modifications reserved

After blood collection: Store S-Monovette® Serum/Serum-Gel upright for 30 minutes and transport upright



We would like to point out that the topics addressed here ("Blood collection using the S-Monovette[®]") are recommendations only and do not, under any circumstances, replace medical, scientific or technical advice.



³ If a citrate sample is to be taken first, it is recommended to take an empty tube beforehand.

This document may contain information on products that may not be available in particular countries

As a rule, SARSTEDT recommends filling the first S-Monovette® using the aspiration technique so that the blood collection starts gently.

The collection can then continue using the vacuum technique.

⁴ You can also activate the needle protector with your index finger. For reliable function, ensure that this is done at the bottom end of the protector.

www.sarstedt.com · export@sarstedt.com

SARSTEDT AG & Co. KG · P.O. Box 12 20 · D-51582 Nümbrecht · Phone: +49 2293 305 0 · Fax: +49 2293 305 3992